# Chromosome numbers in wild and semidomesticated Brazilian *Capsicum* L. (Solanaceae) species: do x = 12 and x = 13 represent two evolutionary lines?

MARISA TONIOLO POZZOBON^{1\*^\dagger}, MARIA TERESA SCHIFINO-WITTMANN^2 and LUCIANO DE BEM BIANCHETTI^{1^\dagger}

 <sup>1</sup>Embrapa Recursos Genéticos e Biotecnologia, CENARGEN, Estação Biológica-PqEB-Final W5 Norte, CP 02372, DF-70770, Brazil
 <sup>2</sup>Departamento de Plantas Forrageiras e Agrometeorologia, Faculdade de Agronomia, UFRGS, CP 15100, 91501-970 Porto Alegre, RS, Brazil

Received May 2005; accepted for publication October 2005

Chromosome numbers were determined in 29 accessions of wild and semidomesticated *Capsicum* species from the EMBRAPA Hortaliças (Brazil) germplasm collection. 2n = 24 was found in *C. baccatum* var. *praetermissum*, *C. chinense*, *C. flexuosum* and *C. parvifolium*, while *C. buforum*, *C. campylopodium*, *C. cornutum*, *C. schottianum*, *C. villosum* var. *villosum* and five other native south-eastern Brazilian species not yet taxonomically named all had 2n = 26 chromosomes. These are the first chromosome number determinations for *C. cornutum*, *C. schottianum*, *C. villosum* var. *villosum* and the five other Brazilian taxa. Our data confirm published data for *C. baccatum* var. *praetermissum*, *C. campylopodium*, *C. chinense*, *C. flexuosum* and *C. parvifolium*, but not for *C. buforum*. The prevalence of 2n = 26 chromosomes among Brazilian species, along with the morphological and ecological characteristics presented by the wild and semidomesticated species. This supports the hypothesis that there are two different evolutionary lines in the genus and that the native south-eastern Brazilian species belong to the ancestral *Capsicum* gene pool. © 2006 The Linnean Society of London, *Botanical Journal of the Linnean Society*, 2006, **151**, 259–269.

ADDITIONAL KEYWORDS: cytogenetics – cytotaxonomy – morphology – peppers.

## INTRODUCTION

*Capsicum* L. species, are native to the New World, but are cultivated widely in temperate and tropical regions, where they are used as vegetables, spices, ornamentals and for their medicinal properties. Most *Capsicum* species contain the alkaloid capsaicin, which determines their pungency, an important factor for the food and pharmaceutical industries.

Despite its importance and the volume of published data on many different aspects, knowledge about the origin and domestication of *Capsicum* is still controversial. Archaeological evidence indicates that some species were already being cultivated in some parts of South and Central America between 7000 and 5000 BC. Peppers, together with *Phaseolus* L. and some Cucurbitaceae, are among the oldest cultivated plants in the Americas (Pickersgill, 1969).

The association of aspects such as the antiquity of the genus, its present broad geographical distribution and different ways and areas of cultivation, lead to a wide expression of genetic variability, as seen in the very different morphological types. This situation makes the establishment of taxonomic position and the determination of species relationships rather difficult tasks, and raises many questions that are still unanswered. Even so, there is a general consensus that the genus comprises 20–30 species, mostly classified as wild and semidomesticated, besides the five

<sup>\*</sup>Corresponding author. E-mail: marisa@cenargen.embrapa.br †Current address: Departamento de Plantas Forrageiras e Agrometeorologia, Faculdade de Agronomia, UFRGS, Caixa Postal 15100, 91501-970 Porto Alegre, RS, Brazil

that are cultivated world-wide: *C. annuum* L. var. *annuum* (bell pepper), *C. baccatum* L. var. *pendulum* (Willd.) Eshbaugh (ají), *C. chinense* Jacq. (habanero), *C. frutescens* L. (tabasco) and *C. pubescens* Ruiz & Pavon (rocoto) (McLeod, Eshbaugh & Guttman, 1979a, 1979b; McLeod, Guttman & Eshbaugh, 1983a; McLeod, *et al.*, 1983b).

Brazil is considered to be the centre of diversity for the genus and has a richness of germplasm that is reflected in the large numbers of varieties cultivated all over the country, many of which are adapted to specific edapho-climatic microregions and have potential for genetic breeding (Buso *et al.*, 2001). Brazil also has the largest number of wild *Capsicum* species (Pickersgill, 1984; Bianchetti, 1996), although a comprehensive study of this diversity, especially of the native species, is still lacking.

The most frequent chromosome number in the genus, as well as in the Solanaceae as a whole, is x = 12 (Smith & Heiser, 1951; Lippert, Smith & Bergh, 1966; Pickersgill, 1971, 1977, 1991; Limaye & Patil, 1989; Moscone, 1992) and both the cultivated as well as the wild species with this basic number are 'true' Capsicum (Pickersgill, 1977, 1991). Until now, x = 13 has been found in C. ciliatum (H., B. & K.) Kuntze, C. lanceolatum (Green.) Morton & Stand. (Pickersgill, 1977, 1991; Tong & Bosland, 1997, 2003), C. mirabile Martius, C. campylopodium Sendtner. (Moscone et al., 1993) and one unidentified south-eastern Brazilian species (Pickersgill, 1977). Natural polyploidy (2n =48) has been reported so far for just one wild accession of C. annuum (Pickersgill, 1977). The occurrence of the two basic numbers x = 12 and 13 could suggest that there are two different evolutionary lines and that a taxonomic realignment of the genus might be necessary (Pickersgill, 1977; McLeod et al., 1983b). For that, however, more comprehensive studies are needed and in particular a thorough examination of chromosome number distribution among wild Capsicum species, as well as the investigation of a possible relationship between chromosome numbers and morpho-ecological characteristics.

Therefore, in this paper we report chromosome numbers for a range of wild and semidomesticated *Capsicum* accessions from Brazil and discuss the data in relation to morpho-ecological information.

## MATERIAL AND METHODS

All the accessions analysed are part of the *Capsicum* germplasm collection at EMBRAPA (Empresa Brazileira de Pesquisa em Agropecuária), Embrapa Hortaliças (CNPH), Brasília, DF, Brazil. The collections were made in several locations in the south-eastern region of Brazil, except for one accession from the Amazonian region (Table 1). Vouchers are kept at the

CENARGEN (Centro Nacional de Recursos Genéticos e Biotecnologia), EMBRAPA, Brasília, DF, Brazil.

Somatic chromosome numbers were determined in root-tip cells following the protocol of Pozzobon & Valls (1997) with minor modifications. A detailed karyotypic analysis was not performed, but overall chromosome size and shape, and presence of satellited chromosomes were recorded. Meiotic chromosome numbers were analysed in pollen mother cells from anthers fixed in 3 : 1 ethanol-acetic acid and squashed in 2% propionic carmine.

At least five (generally more than ten) cells with good chromosome spreading and no overlapping were analysed per plant. Semi-permanent slides were examined by light microscopy and the work recorded on photomicrographs and with digital image capturing.

## **RESULTS AND DISCUSSION**

## CHROMOSOME NUMBER AND MORPHOLOGY

The chromosome numbers for 29 accessions of 2 semidomesticated and 12 wild *Capsicum* species are listed in Table 1. These are the first determinations for *C. cornutum* (Hern.) A. T. Hunziker, *C. schottianum* Sendtner, *C. villosum* Sendtner var. *villosum* and the five new species. It can be seen that 2n = 26 is the most common number among the wild species. No intraspecific variability for chromosome number was found and no apparent differences in the general size of chromosomes among species were detected. *Capsicum* chromosomes are about 3 µm in length.

For C. baccatum L. var. praetermissum (Heiser & Smith) A. T. Hunziker, the chromosome number 2n = 24 confirms published data (Pickersgill, 1977; Bertão, 1993; Ferreira, 1998). This species has 11 pairs of metacentric chromosomes and one subterminal satellited pair (Fig. 1). The same result was found by Bertão (1993) and by Pickersgill (1977), who also reported intraspecific variation in the number and position of satellites.

Capsicum chinense has 2n = 24 chromosomes (n = 12, Fig. 2), the same number as found by several authors (Carluccio & Saccardo, 1977; Pickersgill, 1977; Limaye & Patil, 1989; Bertão, 1993; Moscone *et al.*, 1995, 2003; Moscone, Lambrou & Ehrendorfer, 1996; Ferreira, 1998), who do not concur on several aspects of karyotype morphology. However, as we have not analysed somatic cells, it is not possible to compare results on that aspect. The accession that we analysed is morphologically different from typical *C. chinense*, presenting characteristics of wild species and it has a twelfth chromosome pair smaller than in other 2n = 24 species.

Among the wild species, only *C. flexuosum* Sendtner and *C. parvifolium* Sendtner had 2n = 24, as

Table 1. Ca	apsicum species	and accessions	examined
-------------	-----------------	----------------	----------

Species, CNPH <sup>1</sup> accession number, collector's <sup>2</sup> number	Place of collection <sup>3</sup>	n	2n
		-	
Semi-domesticated C. baccatum var. praetermissum			
3303, LBB 1524	SP, Parque Estadual Jacupiranga		24
3325, LBB 1553	MG, Caldas	12	24
3326, LBB 1555	MG, Maria da Fé, Pedrão	12	24
	Nici, Maria da 10, 10arab		21
C. chinense	DD Vila Aniorí Danaima	12	
3727, LBB 1720	RR, Vila Apiaú, Roraima	12	_
Wild			
C. flexuosum			
3324, LBB 1552	MG, Caldas	12	24
C. parvifolium			
3331, LBB 1560	MG, University Federal de Viçosa	12	24
C. buforum			
3367, LBB 1550	SP, 1 km from Estação Eugene Lefévre	13	_
3368, LBB 1554	MG, Maria da Fé, EPAMIG	13	_
C. campylopodium			
3335, LBB 1566	RJ, Santa Maria Madalena	13	26
C. cornutum		10	20
3316, LBB 1542	SP, Estação Biológica da Boracéia	13	
3320, LBB 1546	SP, Paraty-Cunha	13	26
3365, LBB 1527	SP, Parque Estadual Serra do Mar	13	20
	SI, I arque Estadual Serra do Mar	10	_
C. schottianum		10	0.0
3310, LBB 1535	SP, Estação Biológica da Boracéia	13	26
3311, LBB 1536	SP, Estação Biológica da Boracéia	13	26
3315, LBB 1540	SP, Estação Biológica da Boracéia SP. Natividada da Sama Baima Alta SP.	13 13	26
3318, LBB 1544 2210, LPB 1545	SP, Natividade da Serra-Bairro Alto SP	13	_
3319, LBB 1545	SP, São Luiz de Paraitinga	15	_
C. villosum var. villosum		10	
3313, LBB 1538	SP, Estação Biológica de Boracéia	13	26
3314, LBB 1539	SP, Estação Biológica da Boracéia	13	-
3317, LBB 1543	SP, Estação Biológica da Boracéia	-	26
3328, LBB 1557	RJ, Parque Nacional do Itatiaia	13	26
Capsicum sp. 1 <sup>4</sup> 3301, LBB 1521	SP. Dargue Estadual Carles Potelha	13	
	SP, Parque Estadual Carlos Botelho	15	_
Capsicum sp. 2 (Oito dentes) <sup>4</sup>		10	
3302, LBB 1523	SP, Parque Estadual Jacupiranga	13	26
3372, LBB 1525	SP, Estação Ecológica Juréia, Itatins	13	-
Capsicum sp. 6 (Piquete) <sup>4</sup>			
3330, LBB 1559	MG, Lima Duarte	13	-
3337, LBB 1568	MG, Parque Nacional do Caparaó	13	-
3370, LBB 1564	RJ, Parque Nacional Serra dos Órgãos	13	_
Capsicum sp. 7 (Gruta do pião) <sup>5</sup>			
3329, LBB 1558	MG, Parque Estadual do Ibitipoca	13	26
Capsicum sp. 8 (Flor lilás) <sup>5</sup>			
3334, LBB 1565	RJ, Nova Friburgo	13	_

<sup>1</sup>CNPH, Embrapa Hortaliças

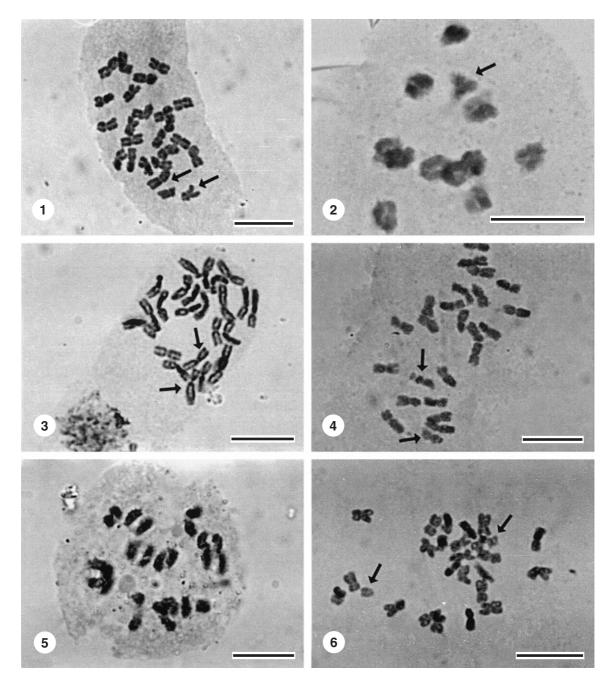
<sup>2</sup>LBB, Luciano de Bem Bianchetti

<sup>3</sup>MG, Minas Gerais; SP, São Paulo; RJ, Rio de Janeiro; RR, Roraima

<sup>4</sup>Putative new species, numbered and nicknamed following Bianchetti et al. (1999)

<sup>5</sup>New species, being proposed as C. pereirae Hunz. and C. friburguense Hunz., Bianchetti & Barboza, respectively.

© 2006 The Linnean Society of London, Botanical Journal of the Linnean Society, 2006, 151, 259-269



**Figures 1-6.** Somatic and meiotic chromosomes of *Capsicum* spp. Figs 1–4. *Capsicum* species with 2n = 24 chromosomes. Fig. 1. Mitotic metaphase in *C. baccatum* var. *praetermissum*. Arrow points to a satellited subtelocentric. Fig. 2. Late diakinesis with 12 bivalents in *C. chinense*. Arrow points to the smallest pair of the complement. Fig. 3. Mitotic metaphase in *C. flexuosum*. Arrow points to a satellited submetacentric. Fig. 4. Mitotic metaphase in *C. parvifolium*. Arrow points to a satellited submetacentric. Fig. 5, 6. Species with 2n = 26 chromosomes. Fig. 5. Diakinesis in *Capsicum* sp. 1, with 13 bivalents. Fig. 6. Mitotic metaphase in *Capsicum* sp. 2. Arrow points to the small subtelocentric thirteenth pair. Scale bars =  $10 \mu m$ .

found by Moscone (1992) and Bertão (1993) for *C. flexuosum* and by Bertão (1993) and Moscone (1993) for *C. parvifolium*. In both species we observed 11 metacentric pairs and one submetacen-

tric satellited pair (Figs 3, 4). Bertão (1993) reported the same general chromosome morphology, but one subterminal satellited pair for *C. flexuosum*, while both Bertão (1993) and Moscone (1993) described 12

© 2006 The Linnean Society of London, Botanical Journal of the Linnean Society, 2006, 151, 259-269

metacentric pairs, including the satellited one, for *C. parvifolium*.

These differences in morphology of the satellited chromosome pair between our results and other published ones, as well as among different authors for *C. chinense*, could reflect real biological differences or could be the consequence of technical differences such as pretreatment, chromosome condensation or even karyotype representation.

An interesting feature of one of the analysed accessions of *C. parvifolium* (3331) is that this accession was outstanding among the 363 accessions of the EMBRAPA Hortaliças *Capsicum* germplasm collection in its resistance to the fungus *Phytophthora capsici*, one of the most serious diseases of *Capsicum* in Brazil (Ribeiro *et al.*, 2003).

The eight accessions represented by two new (*Capsicum* sp. 7 and sp. 8) and three wild Brazilian species also assumed to be new all presented 2n = 26 chromosomes. The thirteenth pair in these is a small one, less than half the size of the other 12 pairs (*c*. 1.4 µm), with an almost terminal centromere (Figs 5–8). Pickersgill (1977) also reported a small acrocentric thirteenth chromosome pair in one unidentified Brazilian species.

Capsicum buforum A. T. Hunziker (Figs 9, 10), C. campylopodium Sendtner (Fig. 11), C. cornutum (Figs 12, 13), C. schottianum (Figs 14-16) and C. villosum var. villosum (Figs 17, 18) also had 2n = 26chromosomes, the thirteenth being similar in size and shape to that of the new species. Tong & Bosland (2003) reported 2n = 24 chromosomes in one accession of C. buforum. The characteristics that they reported for C. buforum, such as green mature fruits, three to four flowers per node and black seeds have been found so far in all (and only in) the 2n = 26 species studied here. Therefore, a technical problem (e.g. sample misidentification) leading to an erroneous count by the above authors cannot be discounted. Moscone *et al.* (1993, 1995, 2003) also found 2n = 26in C. campylopodium, but with two small chromosome pairs. Capsicum villosum var. villosum was the only species analysed in which two satellited chromosome pairs could be identified, in accession 3317 (Fig. 17).

The origin of the small thirteenth pair in the 2n = 26 species is still to be determined. Some rather speculative suggestions have been presented to date. The constancy in its number and behaviour during mitosis and meiosis supports Pickersgill (1977, 1991), who pointed out that they are not B chromosomes. Moscone *et al.* (1993) found similarities of C-banding patterns among the small pair and some regions of the other chromosomes in *C. campylopodium* (as well as in some chromosomes of the 2n = 24 *C. pubescens*) and suggested that the small pair could have originated

through centric fission. In this case, a larger pair of chromosomes in the 2n = 26 species with a reduced or absent short arm would be expected; however, based on published data and our own work, this type of chromosome has not been observed so far in *Capsicum* and therefore centric fission is an unlikely origin of the 2n = 26 karyotype.

## CHROMOSOME NUMBERS, MORPHO-ECOLOGICAL CHARACTERISTICS AND EVOLUTIONARY CONSIDERATIONS

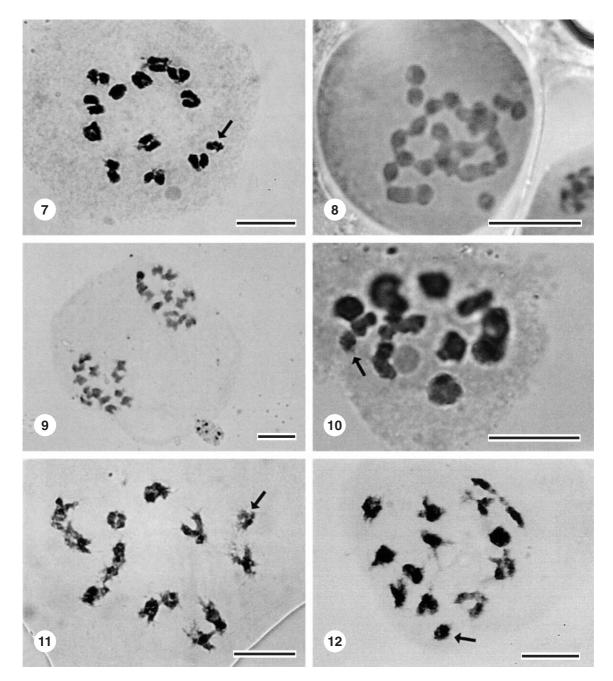
When the present results and published chromosome numbers for *Capsicum* species (Table 2) are compared, it can be seen that 2n = 24 is the predominant chromosome number among the cultivated, semidomesticated and wild species (most of those from the Andean regions but also in *C. flexuosum* and *C. parvifolium*, which are native to Brazil). The four 2n = 24 species that we analysed (the semidomesticated *C. baccatum* var. *praetermissum*, *C. chinense* and the wild *C. flexuosum* and *C. parvifolium*) share some morphological and ecological characteristics with most of the Andean wild species (all 2n = 24).

According to Pickersgill (1969), wild *Capsicum* species have small, red, erect fruits and seeds are dispersed by birds attracted by the bright fruit colour. During domestication this kind of dispersal was lost, as man probably selected, consciously or not, nondeciduous pendant fruits. The change from erect to pendant fruits could have been due to the increase in fruit size and weight selected for in the domesticated forms. Such fruits, hidden among the leaves, would also be protected against predation by birds.

*Capsicum baccatum* var. *praetermissum* is endemic to the south-south-eastern region of Brazil (Bianchetti, 1996). Eventually, some plants might be found in other places, either wild or as escapees from cultivation. The species is found mostly as escapees in disturbed habitats or cultivated in small gardens. The fruits are deciduous, ovoid, rarely globular, bright red, erect and with pale yellow seeds. These morphological and ecological characteristics are shared with the wild Andean taxa.

*Capsicum chinense* is also found wild or under cultivation and is frequently used by the indigenous inhabitants of the northern Brazilian state of Roraima. Its fruits and seeds are morphologically similar to those of domesticated and wild Andean species (Barbosa *et al.*, 2002).

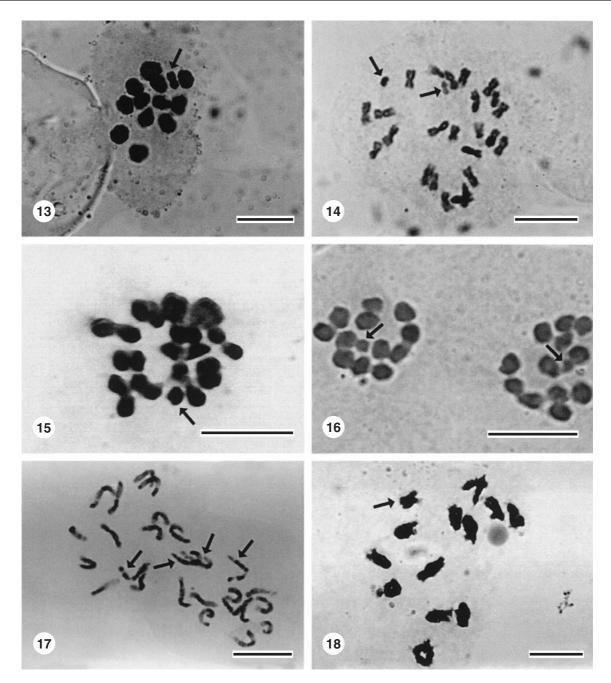
*Capsicum flexuosum* is normally distributed in low altitudes in a transition zone between the wild Andean species and those occurring in south-eastern Brazil, Paraguay and Argentina. It presents morphological characteristics from both groups of species: fruits are deciduous, globular, red or orange (charac-



**Figures 7-12.** Somatic and meiotic chromosomes of *Capsicum* species with 2n = 26 chromosomes. Arrows point to the small thirteenth pair. Fig. 7. Diakinesis in *Capsicum* sp. 2, with 13 bivalents. Fig. 8. Anaphase I in *Capsicum* sp. 6, with sticky chromosomes. Fig. 9. Pro-metaphase II in *C. buforum* with a 13 + 13 chromosome distribution. Fig. 10. Diakinesis in *C. buforum*, with 13 bivalents. Fig. 11. Late diakinesis in *C. campylopodium*, with 13 bivalents. Fig. 12. Late diakinesis in *C. cornutum* with 13 bivalents. Scale bars = 10  $\mu$ m.

teristic of Andean species adapted to dry climates), opaque and pendant, with blackish seeds (characteristic of Brazilian species adapted to wet climates). Bianchetti (1996) suggested that this mixed morphology could be explained by a recent evolutionary origin of *C. flexuosum*. *Capsicum parvifolium* also presents morphological characteristics of both Andean and Brazilian species. The fruits are red or orange, with pale yellow seeds (characteristic of Andean species adapted to dry climates), globular and pendant (characteristic of Brazilian species adapted to wet climates). This is

© 2006 The Linnean Society of London, Botanical Journal of the Linnean Society, 2006, 151, 259-269



**Figures 13–18.** Somatic and meiotic chromosomes of *Capsicum* species with 2n = 26 chromosomes. Arrows point to the small thirteenth pair, except in Fig. 17. Fig. 13. Metaphase I in *C. cornutum* with 13 bivalents. Fig. 14. Mitotic metaphase in *C. schottianum*. Fig. 15. Metaphase I in *C. schottianum* with 13 bivalents. Fig. 16. Anaphase I in *C. schottianum* with 13 + 13 chromosome distribution. Fig. 17. Mitotic metaphase in *C. villosum* var. *villosum* with two pairs of satellited chromosomes (arrows). Fig. 18. Late diakinesis in *C. villosum* var. *villosum* with 13 bivalents. Scale bars = 10 µm.

the only species with a disjunct geographical distribution in dry areas in Venezuela, Colombia and north-eastern Brazil (Bianchetti, 1996). According to Bianchetti (1996), this present distribution could be explained by the following scenarios: a very wide distribution of the species during the late glacial period dwindled, owing to the enlarging Argentinian – Paraguayan – Bolivian arid region, leaving open vegetation areas which were later isolated; or a humid tropical region expanded over South America, including north-eastern Brazil, and a later retreat of the forest and consequent expansion of

# 266 M. T. POZZOBON ET AL.

Table 2.	Chromosome	numbers	reported	for	Capsicum	species	

Species	2n	References
Domesticated		
C. angulosum Mill.	24	Fedorov (1969); syn. to C. baccatum $L^{1}$
C. annuum L.	24	Fedorov (1969); Moore (1973); Pickersgill (1977); Goldblatt (1981, 1984, 1985, 1988); Goldblatt & Johnson (1990, 1991, 1994, 1996, 1998, 2000); Bertão (1993); Ferreira (1998)
	48	Pickersgill (1977)
C. baccatum L.	24	Moore (1973); Pickersgill (1977) Goldblatt (1981); Bertão (1993); Goldblatt & Johnson (1991, 1996); Ferreira (1998)
C. baccatum L. var. pendulum (Willd.) Eshbaugh	24	Goldblatt & Johnson (1990, 1998, 2000); Moscone <i>et al.</i> (1993, 2003)
C. baccatum L. var. umbilicatum (Vellozo) Hunz. & Barboza	24	Moscone (1999); Moscone <i>et al.</i> (2003); syn. to <i>C. baccatum</i> $L^{1}$
C. chinense Jacq.	24	Pickersgill (1977); Limaye & Patil (1989) Bertão (1993); Goldblatt & Johnson (1990, 1994); Ferreira (1998); Moscone <i>et al.</i> (1995, 1996, 2003); this work.
C. cordiforme Mill.	24	Fedorov (1969); syn. to C. annuum var. annuum <sup>1</sup>
C. frutescens L.	24	<ul> <li>Fedorov (1969); Moore (1973); Pickersgill (1977); Goldblatt (1981, 1988); Bertão (1993); Goldblatt &amp; Johnson (1991, 1996, 1998, 2000); Moscone et al. (2003)</li> </ul>
C. pendulum Willd.	24	Fedorov (1969); Goldblatt & Johnson (1991); syn. to C. baccatum var. pendulum <sup>1</sup>
C. pubescens Ruiz & Pavon	24	Fedorov (1969); Pickersgill (1977); Goldblatt & Johnson (1991, 1994, 1998, 2000); Moscone <i>et al.</i> (2003)
C. sinense Murr.	24	Fedorov (1969); probably C. chinense Jacq. <sup>2</sup>
Semi-domesticated		
C. baccatum L. var. baccatum Eshbaugh	24	Goldblatt & Johnson (1990); Moscone et al. (2003)
C. baccatum var. praetermissum (Heiser & Smith) Hunz.	24	Fedorov (1969); Pickersgill (1977); Bertão (1993); Ferreira (1998); this work; syn. to C. praetermissum <sup>1</sup>
C. cardenasii Heiser & Smith	24	Fedorov (1969), Pickersgill (1977)
C. chacoense Hunz.	24	Fedorov (1969); Pickersgill (1977); Bertão (1993); Goldblatt & Johnson (1991, 1994, 1996, 1998); Moscone <i>et al.</i> (2003)
C. eximium Hunz.	24	Fedorov (1969); Pickersgill (1977); Moscone et al. (2003)
C. microcarpum Cav.	24	Fedorov (1969); Goldblatt & Johnson (1991); syn. to C. $baccatum^1$ (probably var. $baccatum^2$ )
C. tovarii Eshbaugh, P. G. Sm. & Nickrent Wild	24	Goldblatt (1985)
C. buforum Hunz.	24	Tong & Bosland (2003)
	26	This work
C. campylopodium Sendt.	26	Moscone <i>et al.</i> (1993, 1995, 2003), this work
C. ciliatum (H., B. & K.) Kuntze	26	Pickersgill (1977)
C. cornutum (Hern.) Hunz.	26	This work
C. flexuosum Sendt.	24	Moscone (1992), Bertão (1993), this work
C. galapagense Heiser & Smith	24	Fedorov (1969); Pickersgill (1977)
C. lanceolatum (Green.) Morton & Standl.	26	Tong & Bosland (1997, 2003)
C. macrophyllum Standl. C. maculatum Standl. & Mort.	$\frac{24}{24}$	Fedorov (1969); re-classified as <i>Witheringia solanacea</i> L'Her. <sup>1</sup> Fedorov (1969); re-classified as <i>Witheringia maculata</i> (Morton & Standl.) Hunz. <sup>1</sup>
C. mirabile Mart. var. mirabile	26	Moscone <i>et al.</i> (1995)
C. parvifolium Sendt.	24	Bertão (1993); Moscone (1993); Moscone <i>et al.</i> (1993, 1995, 2003); this work
C. schottianum Sendt.	26	This work
C. stenophyllum Mort. & Standl.	24	Fedorov (1969); re-classified as Witheringia meiantha (Don. Sm.) Hunz. $^1$
C. stramoniifolium (H., B. & K.) Standl.	24	Fedorov (1969); re-classified as Witheringia stramonifolia Kunth

Species	2n	References
<i>C. testiculatum</i> Vis. ex Dun.	24	Goldblatt & Johnson (1991); not considered as related to $Capsicum^1$
C. tetramerum Stand. & Mort.	24	Fedorov (1969); re-classified as Witheringia solanacea var. solanacea L'Her. <sup>1</sup>
C. villosum Sendt. var. villosum	26	This work
Capsicum sp. (Brazil)	26	Pickersgill (1977)
Capsicum sp. $1^3$	26	This work
Capsicum sp. $2^3$	26	This work
Capsicum sp. $6^3$	26	This work
Capsicum sp. 7 <sup>3</sup>	26	This work
Capsicum sp. $8^3$	26	This work

## Table 2. Continued

<sup>1</sup>According to Baral & Bosland (2002)

<sup>2</sup>L. B. Bianchetti (pers. comm.)

<sup>3</sup>Bianchetti *et al.* (1999)

open vegetation formed refugia in which *C. parvifolium* is found.

It should be noted that fruit colour in these four species is similar to that of the Andean species, but the pendant fruits of *C. flexuosum* and *C. parvifolium* are a characteristic shared by most Brazilian taxa. Both species have undergone environmental changes and some morphological variation, but have maintained the chromosome number of 2n = 24.

The other wild species analysed present a set of morphological and ecological discriminatory characteristics, including: (1) a more coastal (eastern) distribution, usually above 400 m a.s.l.; (2) occurrence in humid forests; (3) fruits that are globular, pendant and greenish-yellowish when ripe with blackish seeds, suggesting that the natural pollinators are probably not birds (Bianchetti, 1996; Bianchetti et al., 1999). We have showed that another distinctive characteristic of these species is the chromosome number of 2n = 26, with the thirteenth pair morphologically different from the other chromosomes of the complement. The joint analysis of these morpho-ecological and cytological aspects strongly suggests the existence of two distinct evolutionary lines. However, how the difference in chromosome numbers is related to phylogenetic relationships is still not clear.

A few other species from the Andean or northwestern South American regions, such as *C. mirabile* and an unidentified species, also have 2n = 26 chromosomes (Pickersgill, 1977, 1991; Moscone *et al.*, 1993; Tong & Bosland, 1997, 2003). Tong & Bosland (2003) attempted interspecific crosses between the 2n = 26*C. lanceolatum* from Guatemala and several 2n = 24species [*C. pubescens, C. praetermissum, C. ciliatum* (H., B. & K.) Kuntze, *C. baccatum, C. frutescens, C. buforum, C. cardenasii* Heiser & Smith, *C. eximium*  Hunz. and *C. tovarii* Eshbaugh] and verified the existence of incompatibility between the 2n = 26 species and the other taxa.

Data in Table 2 show that x = 13 is more common among the wild Brazilian species than in the other Cap*sicum* taxa studied so far. Is the x = 13 a primitive or a derived characteristic? Have the x = 13 species originated from a x = 12 ancestor and acquired one pair of chromosomes (the small pair); have the x = 12 species originated from the x = 13 ones, or have both group of species originated from a common ancestor, having afterwards undergone distinct evolutionary trends? Bianchetti (1996), examining morpho-ecological characteristics of these x = 13 species, suggested that they represent a primitive condition. Moreover, the occurrence of the x = 13 species, *C. lanceolatum* in Guatemala and C. ciliatum in north-western South America, could represent the remains of an ancient continuous vegetation linking the eastern South American region (where the Brazilian wild x = 13 species are) and the north-western region (Bianchetti, 1996).

Based on his own data and those of Landrum (1981) on *Myrceugenia* (Myrtaceae), a genus with distribution and phylogenetic problems similar to those of *Capsicum*, Bianchetti (1996) formulated the hypothesis that the genus *Capsicum* was distributed in a continuous humid forest vegetation belt extending from the Brazilian south-east to near to Chile. These species, with x = 13, had pendant, greenish-yellowish fruits that were disseminated by forest-inhabiting vectors, probably bats. With the elevation of the Andes, the area located to the east (Argentina) became semiarid and there followed an extreme reduction of the forest, leading to a selection pressure favouring species with the potential to adapt to the new environment. In some of the populations one pair of chromosomes was lost and the surviving x = 12 taxa changed fruit position and colour to erect and reddish and the dispersal vectors changed to open-vegetation inhabitants, probably birds. Afterwards, these species migrated northwards through the Andes to regions of intermediate altitudes and mild climates. In southeastern Brazil, the vegetation was little altered owing to the region's climatic stability, so the species from that area maintained the primitive characteristics of pendant greenish-yellowish fruits.

## CONCLUDING REMARKS

Existing data suggest a clear separation between the wild Brazilian *Capsicum* species with x = 13 and the others, mostly with x = 12. Morpho-ecological data (Bianchetti, 1996) suggest that Brazilian species are primitive and the others are derived. Cytogenetic information obtained so far cannot confirm whether x = 13 is primitive or derived, but a comparison of our cytological work and the morpho-ecological data suggests that x = 13 is the ancestral basic number and that the two basic chromosome numbers represent two different evolutionary lines. Further studies in a larger number of species and populations, including FISH (Fluorescent in situ Hybridization) analysis, use of DNA markers and crossing experiments, are necessary to elucidate the evolutionary history of Capsicum.

## ACKNOWLEDGEMENTS

We thank Dr Andrea del Pilar de Souza Peñaloza, Ms. Sileuza Santos (EMBRAPA-CENARGEN), MSc Sabrina de Carvalho and MSc Claudia Silva (EMBRAP-CNPH) for their help in collecting material for cytogenetic analysis and for maintaining and supplying plants and seeds. EMBRAPA gave financial support and a PhD grant.

#### REFERENCES

- Baral JB, Bosland PW. 2002. An updated synthesis of the *Capsicum* genus. *Capsicum* and *Eggplant* Newsletter 21: 11–21.
- Barbosa RI, Luz FJF, Nascimento Filho HR, do Maduro CB. 2002. Pimentas do gênero *Capsicum* cultivadas em Roraima, Amazônia Brasileira. I. Espécies domesticadas. *Acta Amazônica* 32: 177–132.
- Bertão MR. 1993. Evolução cariotípica no gênero *Capsicum* (Solanaceae). Unpubl. MSc. thesis, Escola Superior de Agricultura Luiz de Queiroz/USP, Piracicaba.
- **Bianchetti LB. 1996.** Aspectos morfológicos, ecológicos e biogeográficos de dez táxons de *Capsicum* (Solanaceae) ocorrentes no Brasil. Unpubl. MSc. thesis, Universidade de Brasília/UNB, Brasília.

- Bianchetti LB, Bustamante PG, Silva GP, Reifschneider FJB. 1999. Relatório de viagem para coleta de espécies silvestres de Capsicum (Solanaceae), realizada entre os dias 28/4 e 26/5 de no sudeste do Brasil. Disponível em: http:// www.cnph.embrapa.br/projetos/capsicum/indexf3sub10.htm.
- Buso GSC, Lourenço RT, Bianchetti LB, de Lins TCL, Pozzobon MT, de Amaral ZPS, Ferreira ME. 2001. Espécies silvestres do gênero Capsicum coletadas na Mata Atlântica Brasileira e sua relação genética com espécies cultivadas de pimenta: uma primeira abordagem genética utilizando marcadores moleculares. Boletim de Pesquisa e Desenvolvimento 7. Brasília: Embrapa Recursos Genéticos e Biotecnologia.
- Carluccio F, Saccardo F. 1977. Karyotype studies in Capsicum. In: Pochard E, ed. Capsicum 77. Compte Rendues 3ème Congrès Eucarpia Piment. Montfavet-Avignon: INRA, 39–50.
- **Fedorov AA. 1969.** *Chromosome numbers of flowering plants.* Leningrad: Russian Academy of Sciences.
- Ferreira MAMM. 1998. Determinação do padrão de regiões heterocromáticas no gênero Capsicum através de métodos de bandamento. Unpubl. MSc. thesis, Escola Superior de Agricultura 'Luiz de Queiroz' ESALQ-USP, Piracicaba.
- Goldblatt P. 1981. Index to plant chromosome numbers 1975– 78. Monographs in Systematic Botany 5. St Louis, MO: Missouri Botanical Garden.
- Goldblatt P. 1984. Index to plant chromosome numbers 1979– 81. Monographs in Systematic Botany 8. St Louis, MO: Missouri Botanical Garden.
- Goldblatt P. 1985. Index to plant chromosome numbers 1982– 83. Monographs in Systematic Botany 13. St Louis, MO: Missouri Botanical Garden.
- Goldblatt P. 1988. Index to plant chromosome numbers 1984– 85. Monographs in Systematic Botany 23. St Louis, MO: Missouri Botanical Garden.
- Goldblatt P, Johnson DE. 1990. Index to plant chromosome numbers 1986–87. Monographs in Systematic Botany 30. St Louis, MO: Missouri Botanical Garden.
- Goldblatt P, Johnson DE. 1991. Index to plant chromosome numbers 1988–89. Monographs in Systematic Botany 40. St Louis, MO: Missouri Botanical Garden.
- Goldblatt P, Johnson DE. 1994. Index to plant chromosome numbers 1990–91. Monographs in Systematic Botany 51. St Louis, MO: Missouri Botanical Garden.
- Goldblatt P, Johnson DE. 1996. Index to plant chromosome numbers 1992–93. Monographs in Systematic Botany 58. St Louis, MO: Missouri Botanical Garden.
- Goldblatt P, Johnson DE. 1998. Index to plant chromosome numbers 1994–95. Monographs in Systematic Botany 69. St Louis, MO: Missouri Botanical Garden.
- Goldblatt P, Johnson DE. 2000. Index to plant chromosome numbers 1996–97. Monographs in Systematic Botany 81. St Louis, MO: Missouri Botanical Garden.
- Landrum LR. 1981. The phylogeny and geography of *Myrceugenia* (Myrtaceae). *Brittonia* 33: 105–129.
- Limaye VA, Patil VP. 1989. Karyomorphological studies in the genus *Capsicum Linn*. *Cytologia* **54**: 455–463.

- Lippert LF, Smith PG, Bergh BO. 1966. Cytogenetics of the vegetable crops. Gardens peppers, *Capsicum* sp. Botanical *Review* 32: 24–55.
- McLeod MJ, Eshbaugh WH, Guttman SI. 1979a. A preliminary biochemical systematic study of the genus *Capsicum* – Solanaceae. In: Hawkes JG, Lester RN, Skelding AD, eds. *The biology and taxonomy of the Solanaceae*. New York: Academic Press, 701–713.
- McLeod MJ, Eshbaugh WH, Guttman SI. 1979b. An electrophoretics study of *Capsicum* (Solanaceae). The purple flowered taxa. *Bulletin of the Torrey Botanical Club* 106: 326–333.
- McLeod MJ, Guttman SI, Eshbaugh WH. 1983a. Peppers (Capsicum). In: Tanksley SD, Orton TJ, eds. Isozymes in plant genetics and breeding. Part B. Amsterdam: Elsevier, 189–201.
- McLeod MJ, Guttman SI, Eshbaugh WH, Rayle RE. 1983b. An electrophoretic study of evolution in *Capsicum* (Solanaceae). *Evolution* 37: 562–574.
- Moore RJ. 1973. Index to plant chromosome numbers 1967– 1971. Utrecht: International Bureau for Plant Taxonomy and Nomenclature.
- Moscone EA. 1992. Estudios de cromosomas meioticos en Solanaceae de Argentina. Darwiniana 31: 261–297.
- Moscone EA. 1993. Estudios cromosómicos en *Capsicum* (Solanaceae) II. Analisis cariotípico de *C. parvifolium* y *C. annuum* var. *annuum*. *Kurtziana* 22: 9–18.
- Moscone EA. 1999. Análisis cariotípico en C. baccatum var. umbilicatum (Solanaceae) mediante bandeos AgNor y de fluorescencia. Kurtziana 27: 225–232.
- Moscone EA, Lambrou M, Hunziker AT, Ehrendorfer F. 1993. Giemsa C-banded karyotypes in *Capsicum* (Solanaceae). *Plant Systematics and Evolution* **186**: 213–229.
- Moscone EA, Loidl J, Ehrendorfer F, Hunziker AT. 1995. Analysis of active nucleolus organizing regions in *Capsicum* (Solanaceae) by silver staining. *American Journal of Botany* 82: 276–287.
- Moscone EA, Lambrou M, Ehrendorfer F. 1996. Fluorescent chromosome banding in the cultivated species of *Capsicum* (Solanaceae). *Plant Systematics and Evolution* 202: 37– 63.

- Moscone EA, Baranyi M, Ebert I, Greilhuber J, Ehrendorfer F, Hunziker AT. 2003. Analysis of nuclear DNA content in *Capsicum* (Solanaceae) by flow cytometry and Feulgen densitometry. *Annals of Botany* **92:** 21–29.
- Pickersgill B. 1969. The domestication of chili peppers. In: Ucko J, Dimbleby GW, eds. *The domestication and exploitation of plants and animals*. London: Duckworth, 443– 450.
- Pickersgill B. 1971. Relationships between weedy and cultivated forms in some species of chili peppers (Genus *Capsicum*). Evolution 25: 683–691.
- Pickersgill B. 1977. Chromosomes and evolution in Capsicum. In: Pochard E, ed. Capsicum 77. Comptes Rendues 3ème Congrès Eucarpia Piment. Montfavet-Avignon: INRA, 27–37.
- Pickersgill B. 1984. Migration of Chili Peppers, Capsicum spp, in the Americas. In: Store P, ed. Pré-Columbian plant migration. Papers of the Peabody Museum of Archaelogy and Ethnology 76. Cambridge: Harvard University Press, 105– 123.
- Pickersgill B. 1991. Cytogenetics and evolution of Capsicum L. In: Tsuchiya T, Gupta PK, eds. Chromosome engineering in plants: genetics, breeding, evolution. Part B. Amsterdam: Elsevier, 139–160.
- **Pozzobon MT, Valls JFM. 1997.** Chromosome number in germplasm accessions of *Paspalum notatum (Gramineae)*. Brazilian Journal of Genetics **20**: 29–34.
- Ribeiro CS da C, Lobo M Jr, Henz GP, Reifschneider FJB. 2003. Evaluation of *Capsicum* spp. genotypes for resistance to *Phytophthora capsici* in Brazil. *Capsicum and Eggplant Newsletter* 22: 125–126.
- Smith PG, Heiser CB Jr. 1951. Taxonomic and genetic studies of the cultivated peppers *Capsicum annuum* L. & *C. frutescens* L. *American Journal of Botany* 38: 362–368.
- Tong N, Bosland PW. 1997. Meiotic chromosome study of Capsicum lanceolatum, another 13 chromosome species. Capsicum and Eggplant Newsletter 16: 42–43.
- Tong N, Bosland PW. 2003. Observations on interspecific compatibility and meiotic chromosome behavior of Capsicum buforum and *C. lanceolatum. Genetic Resources and Crop Evolution* **50**: 193–199.